

Terms of Use

I hope you find this resource to be a useful addition to your teacher toolbox and that it can help increase student

achievement for your students.

By downloading this resource, you are agreeing that the contents are the property of Forwardwithfun.com

and licensed to you only for classroom/personal use as a single/individual user. Forwardwithfun.com retains the copyright, and reserves all rights to this product.

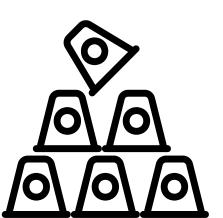
Please use items (free and purchased) for your own classroom, students, or personal use.

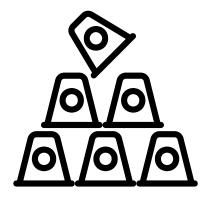
You may not:

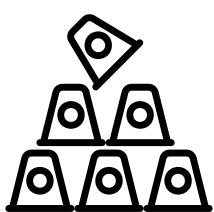
- -Claim this work as your own, alter the files in any way, or remove or attempt to remove the copyright/watermarks.
- -Sell any of the files or any parts or combinations of them or post them for sale anywhere.
- -Share electronic versions or hardcopies of these resources with others. This is a violation of the Terms of Use as

well as a violation of copyright law.

@Forwardwithfun.com 2024, all rights reserved.



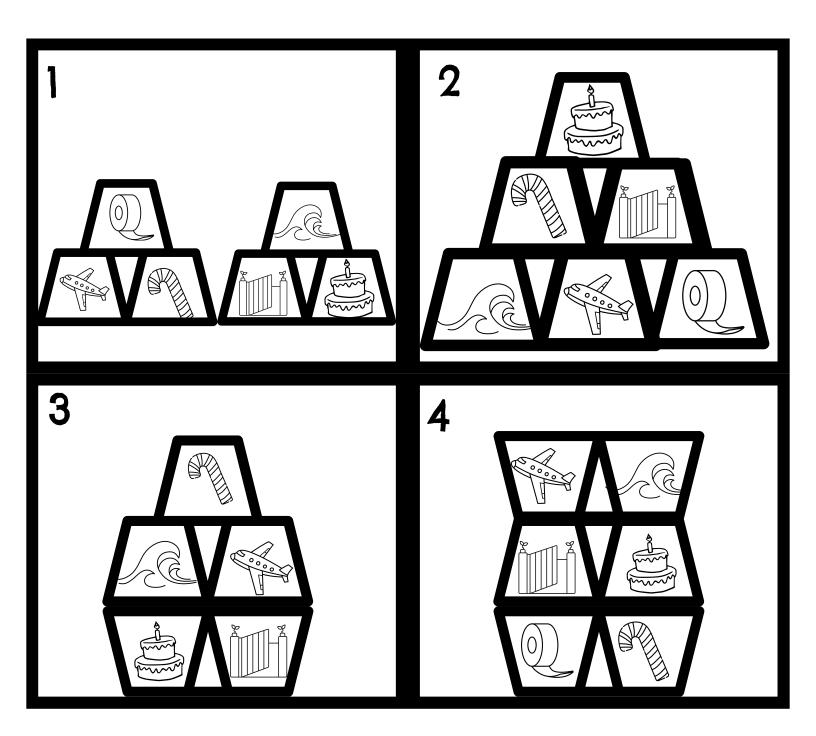




Set 1

Read and Stack Challenge

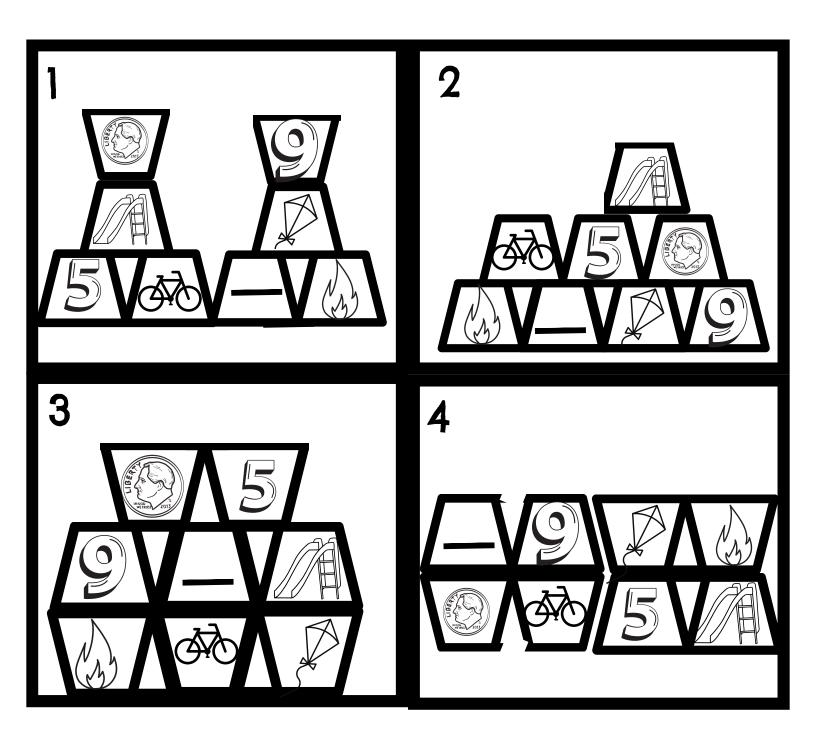
(Silent E Words-long a)



Prep. On 6 cups. write the wordscake, cane, gate, plane, tape, wave Instructions: Using your 6 cups stack the cups so that their words match the pictures

Read and Stack Challenge

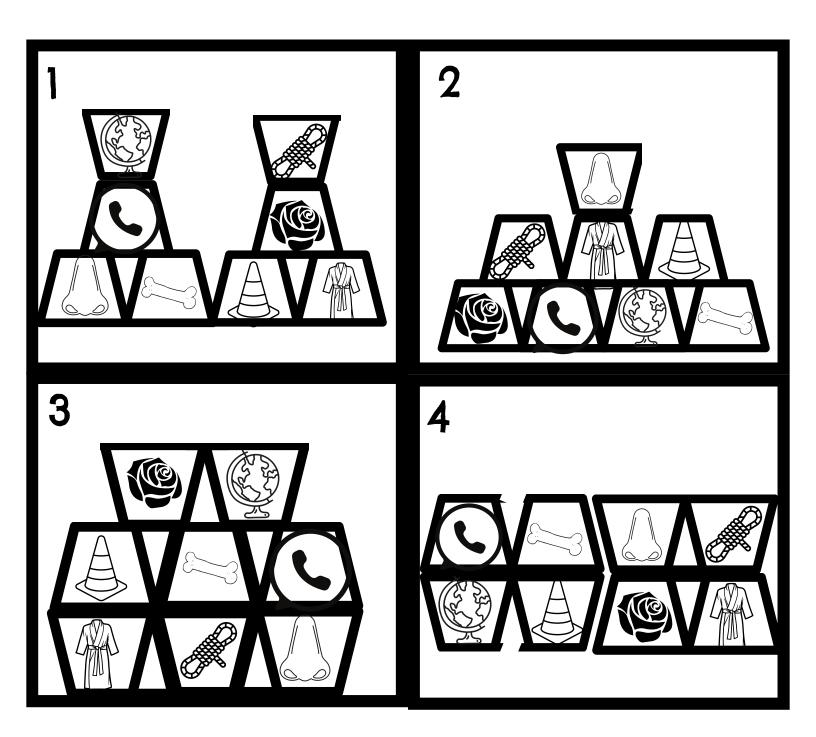
(Silent E Words-long i)



Prep: On 8 cups, write the words: bike, dime, fire, five, kite, line, nine, slide Instructions: Using your 8 cups stack the cups so that their words match the pictures

Read and Stack Challenge

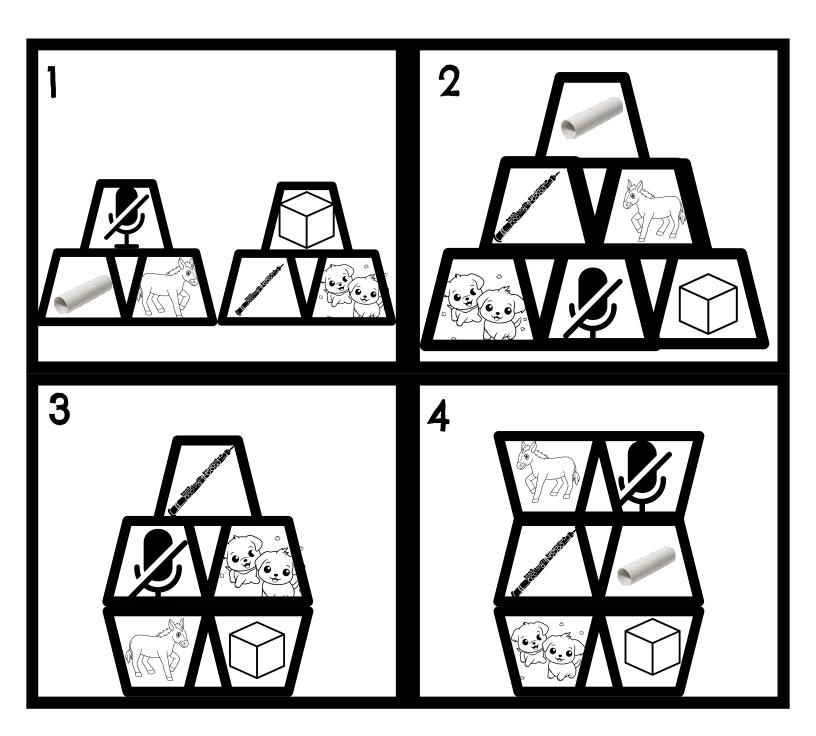
(Silent E Words-long o)



Prep: On 8 cups, write the words: bone, cone, globe, nose, phone, robe, rope, rose Instructions: Using your 8 cups stack the cups so that their words match the pictures

Read and Stack Challenge

(Silent Words-Long u)



Prep. On 6 cups write the worlds: cube, cute, flute, mule, mute, tube Instructions. Using your 6 cups stack the cups so that their worlds match the pictures